

Introduction to CEDREN HydroBalance

User Meeting 2016

By: Research Manager Michael M. Belsnes & WP-leaders



CEDREN HydroBalance: Facts

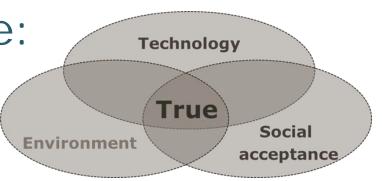
- Budget: ~25 MNOK, (~18 MNOK from NFR)
- Duration: 4 years, (From autumn 2013)
- Research partners (11)
 - SINTEF Energy Research, NTNU: Norwegian university of Science and Technology, NINA: Norwegian Institute for Nature Research, UIO: University of Oslo, University of Waterloo, ECN: Energy Research Centre of the Netherlands, University of Exeter, UMB: Norwegian University of Life Science, NIVA: Norwegian Institute for Water Research, Technical University of Madrid, University of architecture, Civil Eng. and Geodesy, Bulgaria, University of Aachen (E.ON)
- Funding (10):
 - EnergiNorge, Agder Energi, BKK, Sira Kvina kraftselskap, Statkraft, Listerrådet, EdF: Electricite de France, E.ON, RCN: Research Council of Norway





CEDREN HydroBalance:

Objectives



The project will address key questions regarding use of hydropower flexibility and expansion of such flexibility including pump storage development between reservoirs.

The project will draw a picture of the future for hydropower flexibility towards 2050 and assess needs for flexibility, alternatives to hydropower and required transmission capacity. How can and should the hydropower sector respond to the power system development in Europe? The project will assess and suggest business models in a Norwegian-European perspective.

Use of hydropower flexibility must go hand in hand with environmental concerns and the project will in particular contribute with new knowledge about consequences of reservoir level changes.

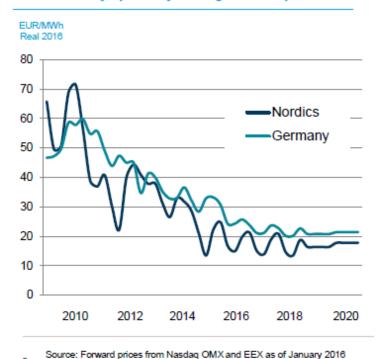




News:



Electricity, quarterly average market prices



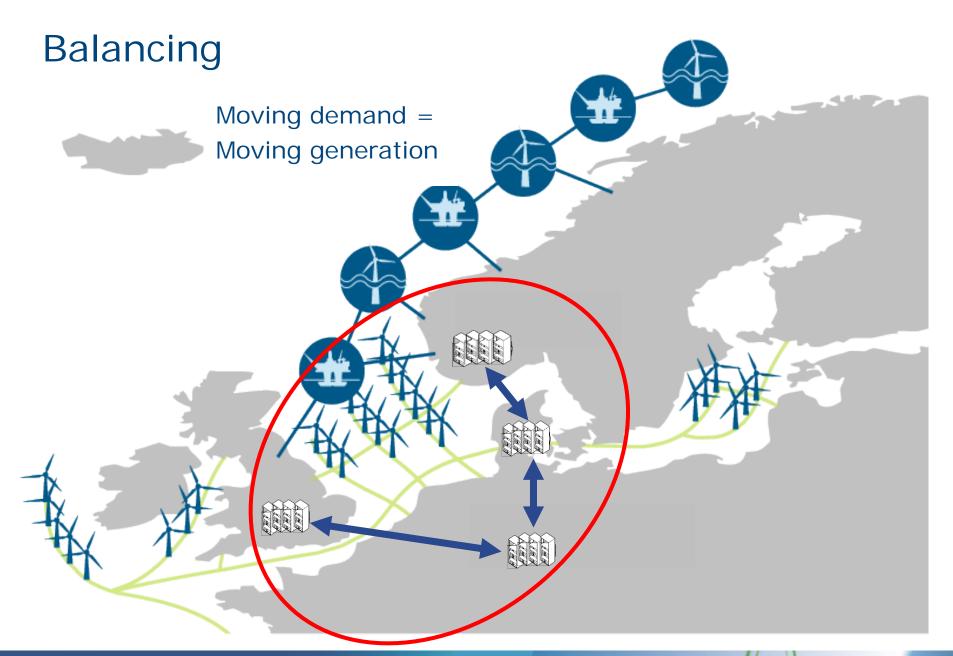
Tidligere Statoil-topp tror strømprisene dobles

- Nye kabler til utlandet skaper debatt
- Mener norske strømkunder blir lurt

VG 2016-09-12





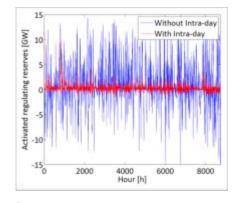






CEDREN HydroBalance: Technology

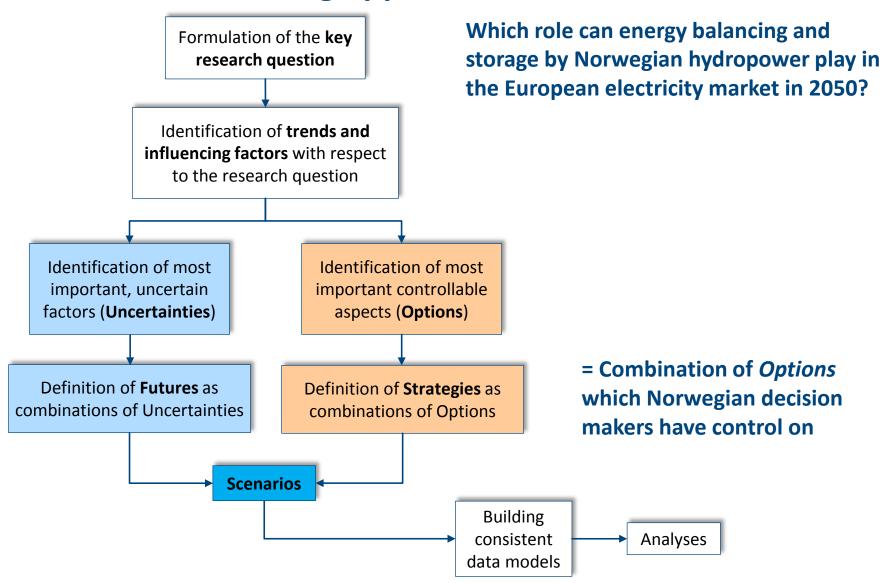
- WP 1: Roadmaps for balancing from Norwegian hydropower (Julie Charmasson/Håkon Sundt)
 - Assess the possibility space for balancing power from Norway towards Europe
 - Timeline for when, how and where Norwegian hydropower should respond
- WP 2: Demand for energy balancing storage (NTNU: Prof. Magnus Korpås)
 - Establish data models with
 - Short- long-term storage, interaction between markets
 - PhD: Ingeborg Gråbak



- WP 3: Analyses to develop relevant business models (Ove Wolfgang)
 - Possible business models for operation in different markets for balancing, including cross border possibilities.
 - Analyses of possible capacity projects, profitability and operation
 - Includes a substantial research cooperation with ECN and EON

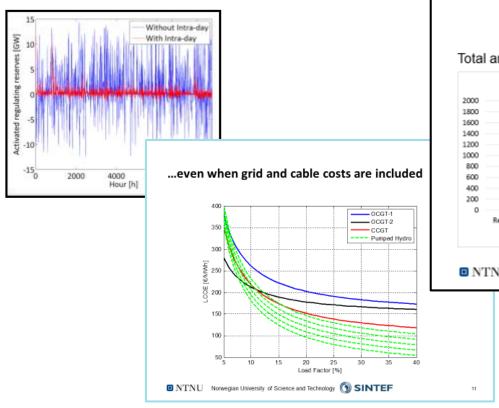


WP 1 Scenario building approach



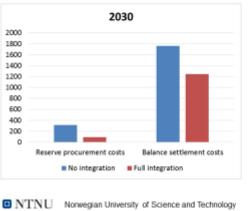


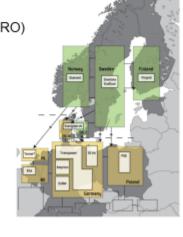
WP 2 Macro sense check



Large benefits of integrating the Northern and continental balancing markets

Total annual balancing cost savings (Mill.EURO)





Source: Farahmand (NTNU/SINTEF)

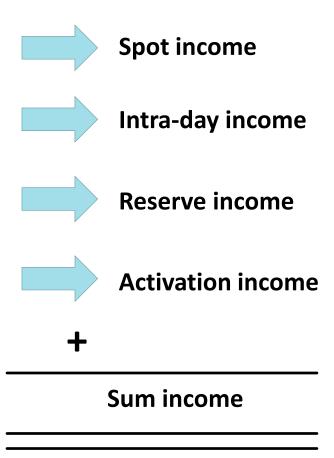
Balancing makes sense from a levelized cost perspective

Balancing makes sense from a energy system perspective

How much sense?

WP 3 Micro sense check

Needs	Markets and incentives							
Capacity	Capacity market							
Ancillary services	Prod	curement re	eserves		Activation of reserves FCR FRR RR			Unbalance
Planning	FORWARDS I		Day- ahead	Counter trade Intra-day	50 Hz Frequency		settlement	
RES-E	Investment incentives							Feed-in, TGCs
Timing	years	weeks Before op	1 day eration	<1 day	contain Du	restore ring operat	replace ion	After





CEDREN HydroBalance: WP's

- WP4: Environmental impact of operation schemes for balancing (NINA: Ingeborg Helland)
 - Research task regarding environmental impact on reservoirs, size and type
 - Use CEDREN results for broad analyses of environmental impact and mitigation.
 - Postdoc: Antti Eloranta
- WP 5: Social acceptance and regulatory framework (Marte Qvenild)
 - Political barriers and success criteria for balancing power
 - Income distribution and socialization of cost, non technical challenges.









WP 4 Environmental (micro) sense check

Expected final outcome WP4

Combine ecological models with hydro-dynamic models


- Predict how future operational regimes influence ecological communities
- · Identify mitigation measures

Main link to other WPs

- WP1 roadmaps
- · WP3 business models
- · WP 5 social acceptance







WP 5 Social acceptance sense check

General concerns about environmental, visual and economic impacts locally

- "If the water level in Tyin is regulated more rapid up and down, the sources of food for the fish stock will be washed away along the shore" (Local Informant, NGO)
- "If this happen it will be dangerous and impossible to travel on Tyin during winter time" (Local informant, Landowner)
- "In Tyin the water is completely clean. If you start pumping water into Tyin it will be polluted" (Local informant, Landowner)
- "People come here because of nature. Many already comments that a low water level make the shore look ugly" (Local informant, tourist entrepreneur)

CEDREN

Centre for Environmental Design of Renewable Energy



Community Acceptance end users, local authorities, residents → decision making on infrastructure, investments and adapted consumption; based on trust, distributional justice, fairness of process

Market Acceptance producers, distributors, consumers, intra-firm, financial actors → investing in RES-E and DG infrastructure, using RES generated power

Socio-Political Acceptance

regulators, policy actors, key stakeholders, public

raft institutional changes & effective policies fostering market & community acceptance

How can Hydrobalancing be locally accepted?

- Measures should be done with least possible environmental impact
- Electronic warning system (security issue)
- Early involvement and information about possible social and environmental impacts
- Improve/maintain local infrastructure (ski tracks, keeping roads open over the winter, maintaining boat piers, roads, internet access)







WP 1 The HydroBalance **roadmap** work - important steps before finalization

How do we ensure a roadmap of relevance for all stakeholders?

- Be actively involved
- Supply stakeholder views on the different topics
- Access available documents on CEDREN.no

For feedback, notify WP leaders or roadmap management

Håkon Sundt (hakon.sundt@sintef.no)

Milestone activities:

- Workshop 26th of October
 First feedback from users and WP leaders
- 2. Revision of roadmap
- 3. Workshop spring 2017 Second feedback from users and WP leaders
- 4. Finalization of roadmap in 2017



